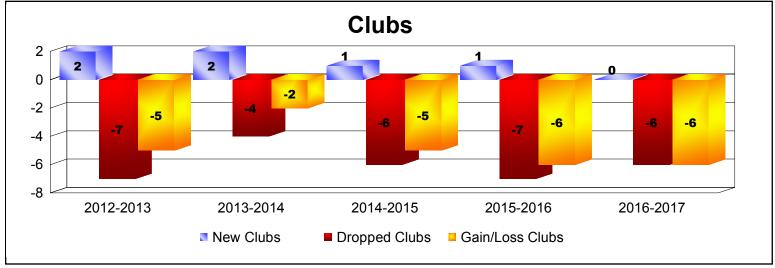
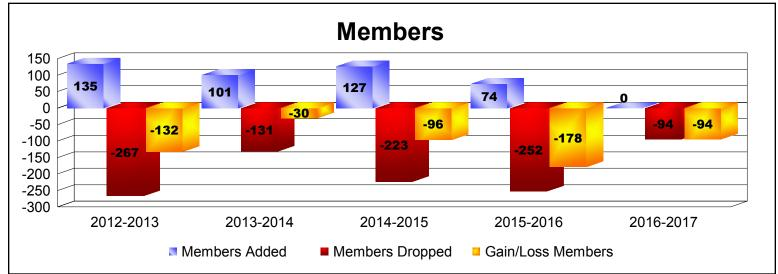

Disbanded DistrictsAs of June 2017 Cumulative

Year	New Clubs	Dropped Clubs	Gain/ Loss Clubs	New Members	Charter Members	Reinstate Members	Transfer Members	Total Member Added	Total Members Dropped	Gain/ Loss Members
2012-2013	2	-7	-5	77	43	15	0	135	-267	-132
2013-2014	2	-4	-2	53	47	0	1	101	-131	-30
2014-2015	1	-6	-5	40	33	54	0	127	-223	-96
2015-2016	1	-7	-6	9	33	32	0	74	-252	-178
2016-2017	0	-6	-6	0	0	0	0	0	-94	-94
Average	1	-6	-5	36	31	20	0	87	-193	-106









MBR0065 Page 1 of 1 7/21/2017 12:51:02PM